

The SOPS Nursing Home Survey and Database

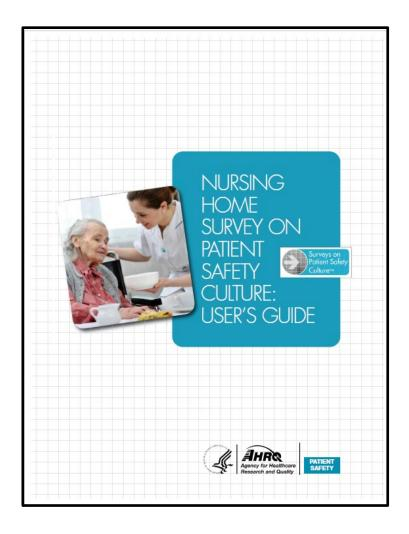
Theresa Famolaro, MPS, MS, MBA

Senior Study Director and Database Manager User Network for the AHRQ Surveys on Patient Safety Culture (SOPS) Westat

Survey User's Guide



 On the AHRQ SOPS Website <u>www.ahrq.gov/sops</u>



Data Collection



- Can be paper or web-based
 - Paper generally yields slightly higher response rates but takes more time and up-front resources
 - 2019 SOPS Nursing Home Average Response Rates
 - Paper: 60%
 - Web: 55%
- Can hire a vendor or do the work in-house
- If surveying multiple sites, each nursing home needs an identifying number so responses can be linked to a specific site

Who Should Take The Survey?



- Designed to be administered to <u>all</u> staff as appropriate, including:
 - Physicians and other providers, nurses, CNAs, PRN staff, management, administrative staff, clerical and business staff
- Staff should have:
 - Knowledge of day-to-day activities in nursing home
 - Regularly interacted with staff in nursing home
 - Speak English or Spanish Survey is available in both languages

Overcoming Survey Administration Challenges

- Fear of computers
 - Administer the survey by paper
- English as a second language
 - Provide Spanish version of the survey for Spanish speakers
 - ► Have someone read the survey to them in their own language
- Other nursing home priorities
 - Make it easy for staff to complete the survey. Pass out the survey in a meeting

Survey Timeline



Tasks	Prep/ Planning	Week 1	Week 2	Week 3	Week 4	Weeks 5 / 6
Determine resources and scope	\checkmark					
Establish a Nursing Home point of contact	\checkmark					
Decide whether to use an outside vendor	\checkmark					
Prepare survey materials (paper or web)		\checkmark				
Promote the survey			\checkmark	\checkmark	\checkmark	\checkmark
Send first survey invitation				\checkmark		
Send weekly reminders					\checkmark	\checkmark
Close out data collection						\checkmark



Calculating and Presenting Results

Data Entry and Analysis Tool

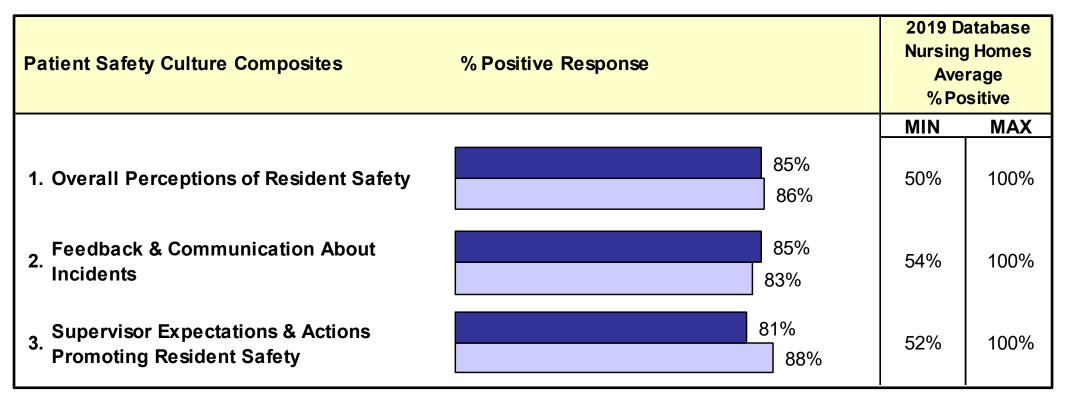


Agency for Healthcare Research an Advancing Excellence in Health Care	nd Quality Data E	HOME SURVEY ON PA	
Version 6.0, February 2019			
1. Entering Data	2. Your Nursing Home Results	3. Comparative Results	4. Trending Results
Instructions	Respondent Demographics	Composite Level Comparative Results	Respondent Demographics Trending Results
Data Entry	Nursing Home Recommendation	Item Level Comparative Results	Nursing Home Recommendation Trending Results
Explanation of Calculations	Rating on Resident Safety	Nursing Home Recommendation Comparative Results	Rating on Resident Safety Trending Results
Interpreting Your Results	Item Level Results	Rating on Resident Safety Comparative Results	Item-Level Trending Results
Export Data	Composite Level Results		Composite-Level Trending Results
Prior to submitting your data, please run the "Export Data"	Item Level Results by Staff Position		Print All
feature to extract your data to a new workbook.	Item Level Results by Work Area		The Tool Prints approximately 95
	Item Level Results by Contact with Residents		pages and comments.
	Survey Comments		

Sample Excel Tool Results



Composite-Level Comparative Results for Sample Nursing Home





2019 Nursing Home Database



Your Nursing Home



Using Survey Results for Improvement

Share Survey Results



Agency for Healthca Research and Qualit

Action Planning Tool



- 1. Identify patient safety culture areas for improvement
- 2. Define your goals and selecting your initiative
- 3. Plan your initiative
- 4. Prepare a timeline
- 5. Communicate your action plan

1	What areas do you want to focus on for improvement?	
2	What are your goals?	
3	What initiative will you implement?	
	es or Comments	

Improvement Resource List



Improving Patient Safety in Nursing Homes: A Resource List for Users of the AHRQ Nursing Home Survey on Patient Safety Culture

I. Purpose

This document provides a list of references to websites and other publicly available practical resources nursing homes can use to improve patient safety culture and patient safety. While this resource list is not exhaustive, it is designed to give initial guidance to nursing homes seeking information about patient safety initiatives.

II. How To Use This Resource List

Resources are listed in alphabetical order, organized by the Surveys on Patient Safety Culture™ (SOPS™) Nursing Home composite measures assessed in the Agency for Healthcare Research and Quality (AHRQ) <u>Nursing Home Survey on Patient Safety Culture</u>, followed by general resources.

For easy access to the resources, keep the file open rather than printing it in hard copy because many of the website URLs are hyperlinked and cross-referenced to other resources within the document.

Feedback. Suggestions for resources you would like added to the list, questions about the survey, or requests for assistance can be addressed to: <u>SafetyCultureSurveys@westat.com</u>.

NOTE: The resources included in this document do not constitute an endorsement by the U.S.

IV. Resources by Composite

The following resources are organized according to the relevant AHRQ Nursing Home Survey on Patient Safety Culture composite measures they are designed to help improve. Note that some resources are duplicated (and cross-referenced) since they are applicable to more than one composite.

Composite 1. Overall Perceptions of Resident Safety

1. Making Health Care Safer II: An Updated Critical Analysis of the Evidence for Patient Safety Practices

http://www.ahrq.gov/research/findings/evidence-based-reports/ptsafetyuptp.html

This evidence report presents practices relevant to improving patient safety, focusing on hospital care, nursing homes, ambulatory care, and patient self-management. It defines patient safety practices, provides a critical appraisal of the evidence, rates the practices, and identifies opportunities for future research.

2. Patient Safety Self-Assessment Tool

http://www.ihi.org/resources/Pages/Tools/PatientSafetySelfAssessmentTool.aspx (requires free account setup and login)

This organizational self-assessment tool was designed by Steven Meisel, Pharm.D., at Fairview Health Services using information from an AHRQ report. The tool can help staff members evaluate whether known safety practices are in place in their organizations and to find areas for improvement.



SOPS Nursing Home Database

Goals of the SOPS Nursing Home Database

- Present survey results from a large number of Nursing Homes
- Present results by
 - Facility characteristics (e.g. bed size, ownership etc.)
 - Respondent characteristics (e.g. job title, etc.)
- Enable nursing homes to identify strengths and opportunities to improve patient safety culture

2019 SOPS Nursing Home Database Composite Measure Results



% Positive Response



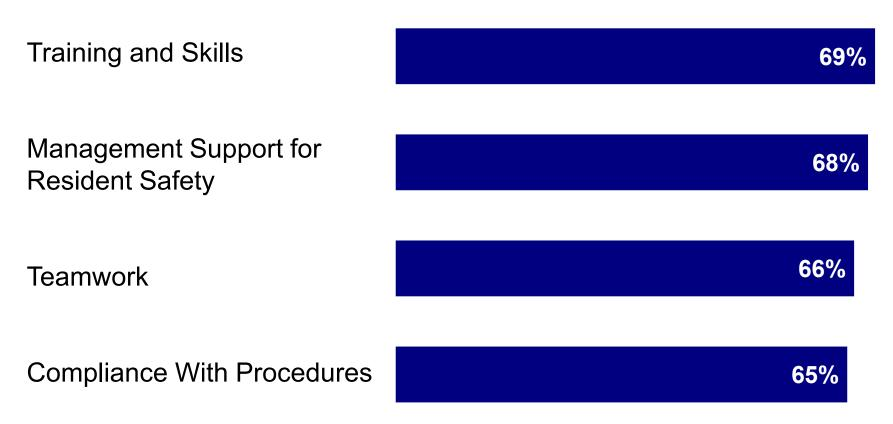
Organizational Learning



2019 SOPS Nursing Home Database Composite Measure Results



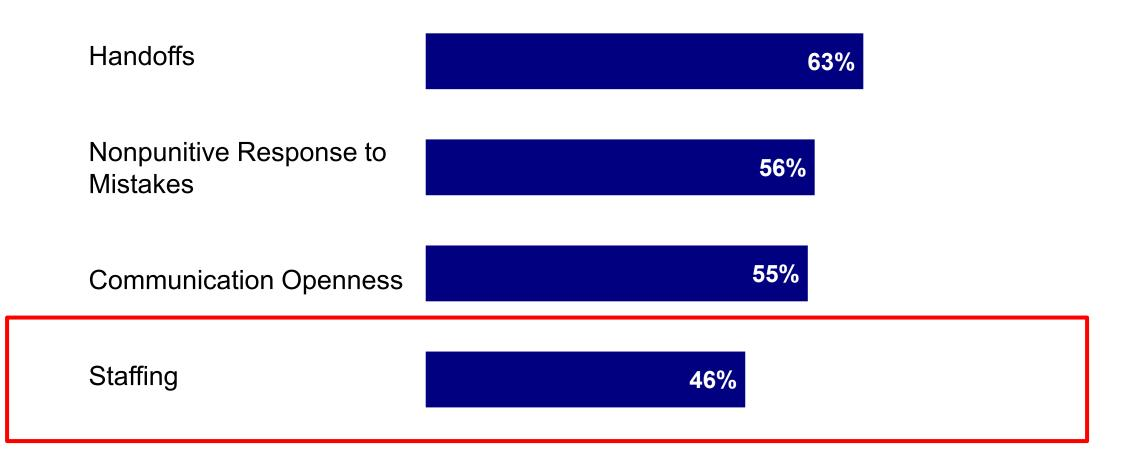
% Positive Response



2019 SOPS Nursing Home Database Composite Measure Results



% Positive Response

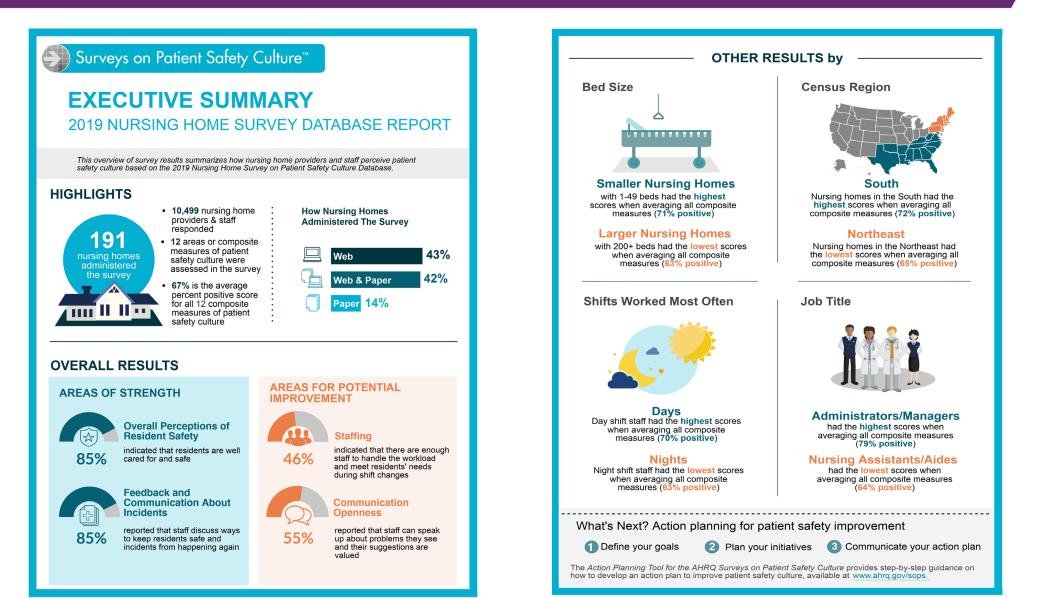


Why Participate in the SOPS Nursing Home Database?

- Database Reports and Infographics that display aggregated results from all participating sites
- Customized feedback report:
 - Displays site results with Database results
 - Identifies strengths and areas for safety culture improvement

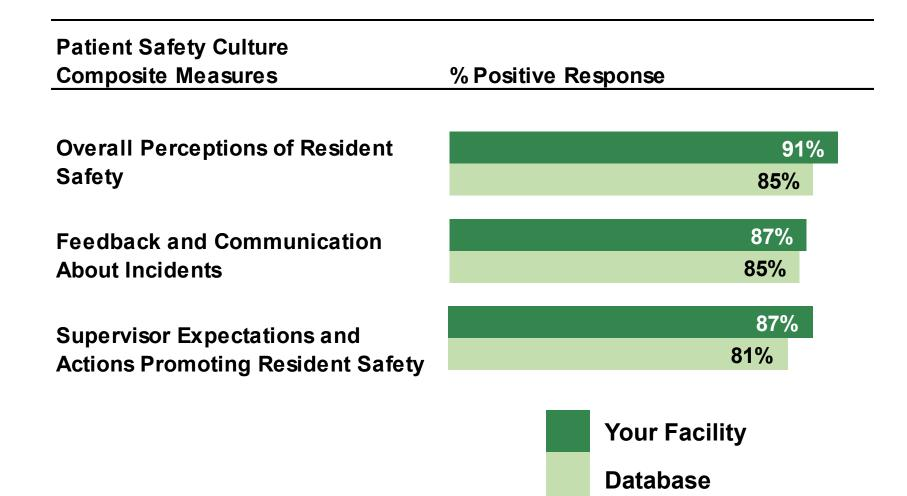
SOPS Nursing Home Database Infographic





Customized Feedback Reports





SOPS Nursing Home Related to CMS Nursing Home Compare 5-Star Ratings



Higher patient safety culture scores associated with better quality ratings

- Five NH SOPS measures were related to the Overall, Health Inspections, and Quality Five-Star Ratings.
 - ✓ Organizational Learning,
 - ✓ Overall Perceptions of Resident Safety,
 - ✓ Training and Skills,
 - ✓ Willingness to Recommend, and
 - ✓ Overall Rating on Resident Safety

SOPS Nursing Home Workplace Safety Pilot Test

- Survey administration of SOPS Nursing Home Survey with Pilot Workplace Safety Supplemental Items (Summer 2022)
- Participating nursing homes will receive a feedback report comparing their results against other pilot nursing homes

• Free of charge


If interested contact <u>WorkplaceSafety@westat.com</u>

When to Submit SOPS Nursing Home Survey Data



SOPS Nursing Home Database Submission

September 1 – September 21, 2022



Eligible Nursing Homes



- Healthcare facility or contained area of a facility with <u>licensed</u> <u>nursing home beds</u>
- <u>NOT</u> assisted living, community care, or independent living facilities



Requirements for Participation



- Have administered the SOPS survey in its entirety without modifications or deletions
- 2. Must be in the U.S. or U.S. territories
- 3. Sign a Data Use Agreement that indicates how the data will be protected and used
- 4. Complete data collection before the end of the data submission period
- 5. Submit data files per specifications
- 6. Upload survey data through a secure, online data submission system



Technical Assistance & SOPS Updates

SOPS Technical Assistance (TA)



General TA 1-888-324-9749 SafetyCultureSurveys@westat.com

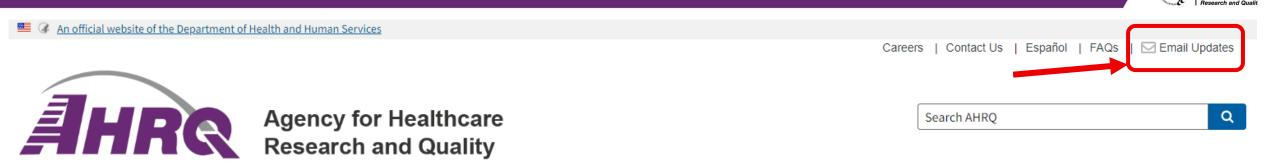
- Survey administration
- Survey materials and resources
- International requests

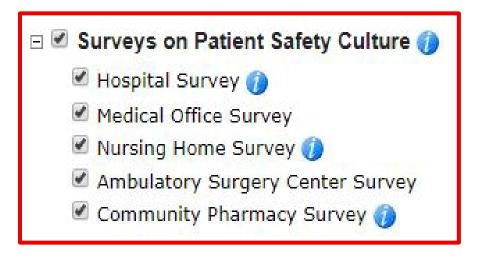
Database TA 1-888-324-9790 DatabasesOnSafetyCulture@westat.com

- Data Entry and Analysis Tool
- Data submission
- Database reports
- Analytic requests



Sign up for SOPS Email Updates





Agency for Health